CAUGHLIN RANCH ELEMENTARY

2023-2024 SCHOOL PERFORMANCE PLAN



Student Success Goal

By the next Smarter Balanced assessment (Spring 24), overall performance will increase from 80% to 85% proficiency.

To support students to achieve this goal, we will:

- 1. Use the Interim Assessments for student practice that aligns to Smarter Balanced.
- 2. Develop clear homework procedures for Math.
- 3. Analyze use of Dreambox. Recognize student performance on Dreambox.

Student, Staff, and Family Partnerships Goal

The Family Climate Survey will reflect at least 90% of parents reporting that they are kept informed about their child's ongoing learning and progress by giving parents/guardians opportunities to better understand performance assessments (iReady) and student performance.

To support students and families to achieve this goal, we will:

- 1. Provide opportunities for parents to better understand assessments.
- 2. Increase communication to parents about progress reports and other data resources through platforms such as iReady by hosting events and utilizing our website, Class Dojo and Blackboard Connect tools.
- 3. Survey teachers regarding use of Class Dojo in order analyze how we can better communicate with parents.

Resources for Parents and Families

Quick Tips for Parents and Families

Get involved! Contact Melissa Thoroughman for information about volunteering with our school.

Stay connected! Let the front office know if your phone number, email or home address has changed.

Know your child's teachers! We are here to support your child's learning journey.

Resource Links

Infinite Campus Parent Portal

See your child's grades, assignments, attendance information and important updates

www.washoeschools.net/ICparent

Family Resource Centers

Basic needs assistance, resource referrals, and help with accessing services like SNAP www.washoeschools.net/FRC

Care Solace

Free and confidential help to access mental health care providers in your community

www.washoeschools.net/Care

Caughlin Ranch Elementary

2022-2023



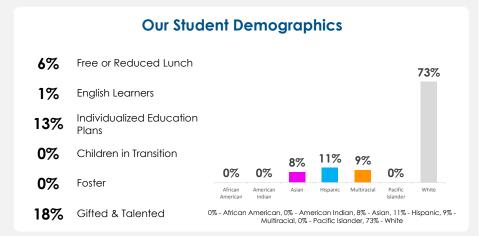
OUR WCSD PROMISE

We will know every student by NAME, STRENGTH AND NEED so they graduate prepared for the future they choose and we will deliver on this promise in partnership with our FAMILIES and COMMUNITY.



Total Enrollment

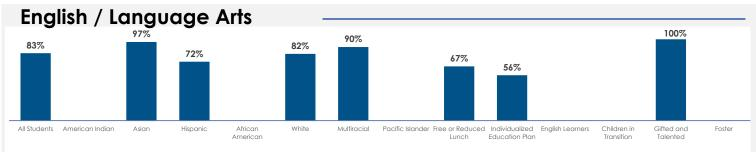
479



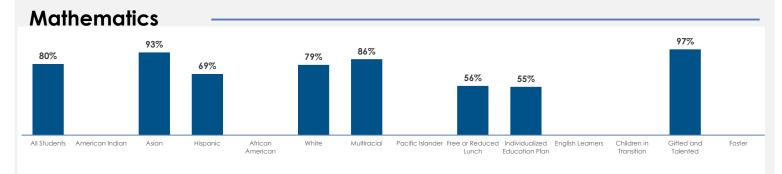


Smarter Balanced Assessment Percent Achieving 'At or Above' Standard





English / Language Arts: Percentage achieving "At or Above" standard (2022-2023): 83% - All Students, * - American Indian, 97% - Asian, 72% - Hispanic, * - African American, 82% - White, 90% - Multiracial, * - Pacific Islander, 67% - Free or Reduced Lunch, 56% - Individualized Education Plan, * - English Learners, * - Children in Transition, 100% - Gifted and Tolented, * - Foster



Mathematics: Percentage achieving "At or Above" standard (2022-2023): 80% - All Students, * - American Indian, 93% - Asian, 69% - Hispanic, * - African American, 79% - White, 86% - Multiracial, * - Pacific Islander, 56% - Free or Reduced Lunch, 55% - Individualized Education Plan, * - English Learners, * - Children in Transition, 97% - Gifted and Talented, * - Foster



Percentage of students achieving 'At or Above' Standard



Percentage of students missing 10% or more of school days Scan to see more data!



^{*} Data are intentionally left blank when the student population that makes up the data point are less than 10 (N < 10).